

# **ETEREA PORTABLE**

	D 1	E 1	
гΥ	ВΙ	וכו	-

base number

Color	Finish
Temperature	Options

1.To build a product code in our configurator select the specify button on the base model # product page

2. To build a manual product code on this datasheet choose from the options listed below in blue font and add the suffix to the base model #

#### GENERAL

Series: Eterea	
Brand: Platek	
Division: Exterior	
Mounting Type: Portable	
Mounting Location: Floor	
Subcategory: Floor	

Division: Exterior				
Mounting Type: Portable				
Mounting Location: Floor				
Subcategory: Floor				
PHYSICAL				
Shape: Rectangle				
Length (mm): 216				
Length (in): $8\frac{1}{2}$				
Width (mm): 216				
Width (in): 8 ½				
Height (mm): 455				
Height (in): 17 <sup>15</sup> / <sub>16</sub>				
Light Distribution: Direct				
Weight (kg): 6.3				
Weight (lbs): 13.8				
Diffuser: Painted extraclear glass				
Fixture Finish: WHI / ANT / COR				
Holder Finish: Chrome				
Fixture Material: Stainless Steel				
Cable Details: Supplied with one power supply cable 5m in length				
Upon Request: Bolt Down				

# **ELECTRICAL**

Lamp Type: LED			
Input Wattage (W): 17.5			
Total Output Wattage (W): 16.5			
Dimming: Non-Dimmable			
Input Voltage (V): 120			

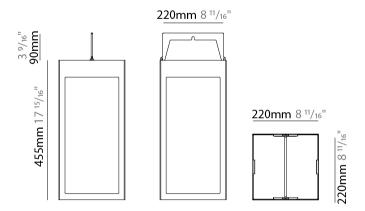
Input Voltage (V): 120	
LED	
Color Temperature (°K): 3000 / 4000	
Max. Delivered Lumen (lm): 735 / 765	
Nominal Lumen (lm): 1550 / 1612	
CRI: >80 CRI	
Lamp Life (hrs): 60000	
OPTICAL	
Optic°: 114	

## **RATINGS AND CERTIFICATIONS**

Certified By: Certified for North American Standards		
IP rating: IP65		
IK Rating: IK08		
Bug Rating: B0 U0 G0		
Upon Request: Higher Maximum Ambient Temperature		







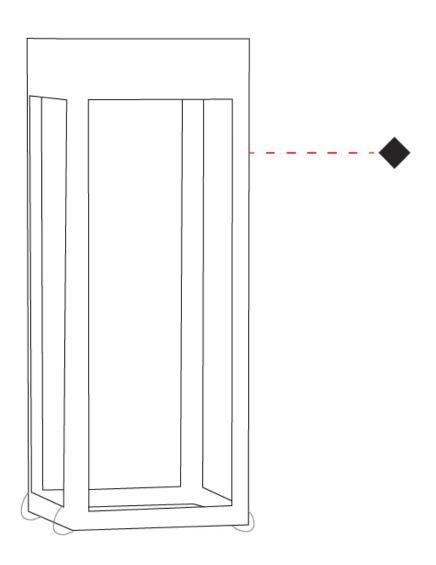




# **ETEREA PORTABLE**

E9B151-

PROJECT	
TYPE	
SPECIFIER	
QUANTITY	
DATE	







## **ETEREA SURFACE**

### E9W609-

base number

Color Finish
Temperature Options

1.To build a product code in our configurator select the specify button on the base model # product page

2. To build a manual product code on this datasheet choose from the options listed below in blue font and add the suffix to the base model #

#### **GENERAL**

Series: Eterea
Brand: Platek
Division: Exterior
Mounting Type: Surface
Mounting Location: Wall
Subcategory: Wall Effect

Mounting Location: Wall Subcategory: Wall Effect **PHYSICAL** Shape: Rectangle Length (mm): 216 Length (in): 8 1/2 Width (mm): 216 Width (in): 8 1/2 Height (mm): 455 Height (in): 17 15/16 Light Distribution: Omnidirectional Weight (kg): 6.1 Weight (lbs): 13.4 Diffuser: Painted extraclear glass Fixture Finish: ANT / BLK / BRZ / COR / RSB / WHI Fixture Material: Stainless Steel Cable Details: Supplied with one power supply cable 5m in length

## ELECTRICAL

Lamp Type: LED
Input Wattage (W): 17.5
Total Output Wattage (W): 16.5
Dimming: Electronic Low Voltage Dimming to 20%
Input Voltage (V): 120

### LED

Color Temperature (°K): 3000 / 4000

Max. Delivered Lumen (lm): 735 / 765

Nominal Lumen (lm): 1550 / 1610

CRI: >80 CRI

Lamp Life (hrs): 60000


## OPTICAL

Optic°: 114

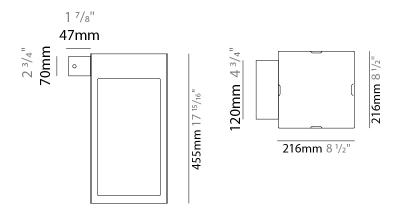
Beam Angle: Wide

### RATINGS AND CERTIFICATIONS

Certified By: Certified for North American Standards
IP rating: IP65
IK Rating: IK08
Bug Rating: B0 U0 G0
Upon Request: Higher Maximum Ambient Temperature







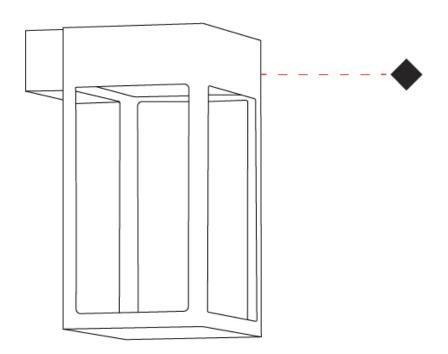




# **ETEREA SURFACE**

E9W609-

ROJECT	
YPE	
PECIFIER	_
UANTITY	_
ATE	








# **ETEREA**


COLOR FINISH CHART

PROJECT
TYPE
SPECIFIER
QUANTITY
DATE

#### **Fixture Finish**











#### **Holder Finish**

**Digital:** Not all screens are calibrated the same, and therefore, colors will appear differently between screens. **Physical:** When texture is involved, there will be variations in color, character and tone within a product series and between product families.





# **ETEREA**

PROJECT
ТҮРЕ
SPECIFIER
QUANTITY
DATE

# **LEGEND**

					special LED (upon request) PGB_PGBW_tunable
<u></u>	floor-mounted	¥	pivotable	⊛	special LED (upon request) RGB, RGBW, tunable, gold+, meat+, art+, fashion+
7	wall and ceiling: recessed and surface mounted	C	rotating	0	warm dim / natural dimming LED
$\overline{\uparrow}$	ceiling-mounted and wall-mounted	Œ	illuminate tilted	0	rechargeable battery powered
$\rightarrow$	wall-mounted	I	color of suspension cable		fixture with natural vivid LED (upon request)
Y	omni-directional light distribution	1	length of suspension cable	CRI	color rendering index
$\dot{\Delta}$	direct light distribution		reflector degree selection	(K)	color temperature
X	direct/indirect light distribution	s s	super spot	LM	lumen (luminous flux)
Y	indirect light distribution	*	lens	₩	efficacy (lumens per watt)
	asymmetric light distribution	8	lens pack	UGR	Unified Glare Rating (UGR) range from 5-40
	aura light distribution	0	shine ring	*	marine grade (AISI 316 stainless steel)
R	round wall or ceiling cut-out	0	integrated shine ring with diffuser	<b>3</b>	walk on
Z)	square wall or ceiling cut-out		free individual colors 01-29	<b>②</b>	drive on
4	the supplied jig specifies the cutout dimensions	Ĉ	individual colors: 00 (free of charge), 01-25 (extra charge)	DSC	Dark Sky Compliance
<b>□</b> ←,→	minimum distance (meters) lamp - object	<b>♦</b>	luminaire part to be colored (F1)	Ġ	Americans with Disabilities Act (less than 4" off the wall located between 27"-84" from floor)
$\hat{\pm}$	recessed depth		luminaire part to be colored (F2)		lamp protected against explosion
<u></u>	ceiling thickness in mm	•	luminaire part to be colored (F3)		blown glass using traditional methods by master glass blower
1	ceiling thickness selection		luminaire part to be colored (F4)	<b>●</b> ⑨	acoustic material
	dimmable DP (phase), DV (0-10V), DD (dali), DS (step-dim)	•	luminaire part to be colored (F5)		protection class I, protection insulation
C. CO	included or excluded LED driver/transformer/ control gear	•	color of 3-circuit adaptor		protection class II, protection insulation
8	separately switchable	$\odot$	indirect diffuser	. <b>.</b>	ETL Certified to UL and CSA Standards
<b>9</b>	sensor	0	direct diffuser	շ (Մ <u>)</u> սո	UL Certified to UL and CSA Standards
	remote control	(1)	ball-proof (upon request)	<b>®</b> :	CSA Certified to UL and CSA Standards
9	available upon request	O	accessory	<b>②</b>	Certified for North American Standards

## **IP RATING**

IP20	protected against ingress of solid bodies greater than 12.5mm (finger)
IP33	protected against ingress of solid bodies greater than 2.5mm protected against sprays of water up to 60 degrees from the vertical (rain)
IP40	protected against ingress of solid bodies greater than 1mm (wire) no protection against the ingress of moisture
IP43	protected against ingress of solid bodies greater than 1mm (wire) protected against sprays of water up to 60 degrees from the vertical (rain)
IP44	protected against ingress of solid bodies greater than 1mm (wire) protected against water splashed from all directions
IP54	protected against limited ingress of dust (wet rooms/covered outdoor areas) protected against water splashed from all directions
IP65	protected against ingress of dust protected against jets of water
IP66	protected against ingress of dust protected against powerful jets of water or heavy seas
IP67	protected against ingress of dust protected against immersion of water between 15cm - 1m for 30 minutes
IP68	protected against ingress of dust protected against immersion of water under pressure for long periods

## **IK RATING**

IK02	protected against 0.2 joules impact (equivalent to 0.25kg mass dropped from 80mm above the surface)
<b>ІКОЗ</b>	protected against 0.35 joules impact (equivalent to 0.25kg mass dropped from 140mm above the surface)
IK04	protected against 0.5 joules impact (equivalent to 0.25kg mass dropped from 200mm above the surface)
IK05	protected against 0.7 joules impact (equivalent to 0.25kg mass dropped from 280mm above the surface)
1K06	protected against 1 joules impact (equivalent to 0.25kg mass dropped from 400mm above the surface)
IK07	protected against 2 joules impact (equivalent to 0.5kg mass dropped from 400mm above the surface) $$
IKOB	protected against 5 joules impact (equivalent to 1.7kg mass dropped from 300mm above the surface)
IK09	protected against 10 joules impact (equivalent to 5.0kg mass dropped from 200mm above the surface)

protected against 20 joules impact (equivalent to 5.0kg mass dropped from 400mm above the surface)

protected against 0.14 joules impact (equivalent to 0.25kg mass dropped from 56mm above the surface)